

# **JACKSON COUNTY**

SCHOOL SYSTEM SNAPSHOT: 2020 EDITION\*
P.O. Box 490 | Scottsboro, AL 35768 | (256) 259-9500

Superintendent Board Members **Kevin Dukes** 

Chad Gorham, Dr. Angela Guess, Chris Knight, Mike Matthews, Charles West

### By the Numbers

	Schools <sup>1</sup>	19
<b>1</b>	Students/ADM <sup>2</sup>	5,244
×	Free & Reduced Lunch	53%
	Community Eligibility Program	36%
	Number of Route Buses <sup>3</sup>	81
_	State-Funded Buses <sup>4</sup>	40%
	Students Bused	2,715
Å	Full-Time Employees	758
	Teachers	341
	Principals/ Assistant Principals	24
	Counselors	14
	Librarians	13
	Other Certified Employees	22
	Support Personnel	344



\$3,625,426

Cost of One Month's Operation 5

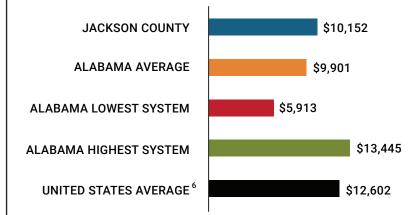


1.52

Number of Months Reserve Balance

# **Compare Your School System**

**Total Per-Pupil Expenditures (PPE)** 



# **Jackson County**

**Per Pupil Expenditures** 

Federal PPE Rank 50

State PPE Rank 24

Local PPE Rank \_\_\_\_\_76



Per Pupil Expenditures among 137 systems

OVERALL SYSTEM RANK 45

<sup>&</sup>lt;sup>1</sup> Schools with enrollment, including Alternative and Career Technical Education

<sup>&</sup>lt;sup>2</sup> Average Daily Membership

 $<sup>^{\</sup>rm 3}$  Data collected in FY16 and used for FY18 funding

 $<sup>^{\</sup>rm 4}$  Percent of school system bus fleet renewal eligible for state funding

 $<sup>^{\</sup>rm 5}$  Calculation excludes Transportation Fleet Renewal and Public School Fund Capital Outlay

 $<sup>^{\</sup>rm 6}$  2017-2018 NEA Rankings of the States

## **School System Revenue**

#### How was your school system funded?<sup>1</sup>

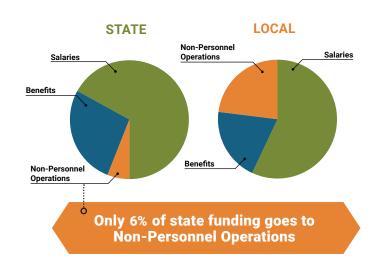


# **School System Spending**

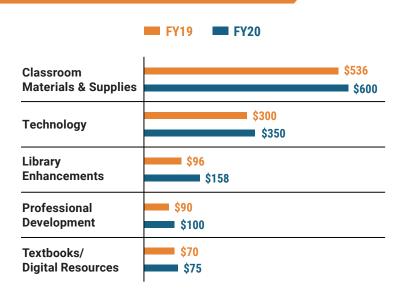
How did your school system spend state & local dollars?<sup>1</sup>

	STATE SPENDING <sup>2,3</sup>	LOCAL SPENDING <sup>2</sup>
Salaries	\$25,093,716	\$2,357,361
Benefits	\$10,216,129	\$844,596
Non-Personnel Operations	\$2,351,374	\$928,357
TOTAL	\$37,661,219	\$4,130,314

<sup>1</sup> Revenues and expenditures may contain nominal variances



# **Instructional Support**



# Educational Advancement & Technology Fund



<sup>4</sup>These one-time supplemental funds may be used for repairs and deferred maintenance, classroom instructional supplies, insurance for facilities, transportation, technology and school safety measures.

# System Debt

TOTAL DEBT 5 DEBT PER STUDENT \$14,688,106 \$2,801

<sup>5</sup>The debt totals in system audit reports may differ due to audit adjustments



**Sally Smith, J.D.** *Executive Director* 

**Lissa Tucker, J.D.**Director of Government Relations

43 South Jackson Street Montgomery, Alabama 36104

<sup>&</sup>lt;sup>2</sup> Does not include debt service or capital outlay

<sup>&</sup>lt;sup>3</sup> Includes 10-mill match